




Recurrent Neural Networks



*Dall-E: create an image of a
recurrent neural network
processing text strings*

DL4DS – Spring 2025

DS542 Gardos – Understanding Deep Learning, Other Content Cited

Topics

- Plain (vanilla) Recurrent Neural Network
- Problem of vanish gradients
- Long Short-Term Memory
- Gradient Recurrent Unit
- Example applications

Topics

- Plain (vanilla) Recurrent Neural Network
- Problem of vanish gradients
- Long Short-Term Memory
- Gradient Recurrent Unit
- Example applications

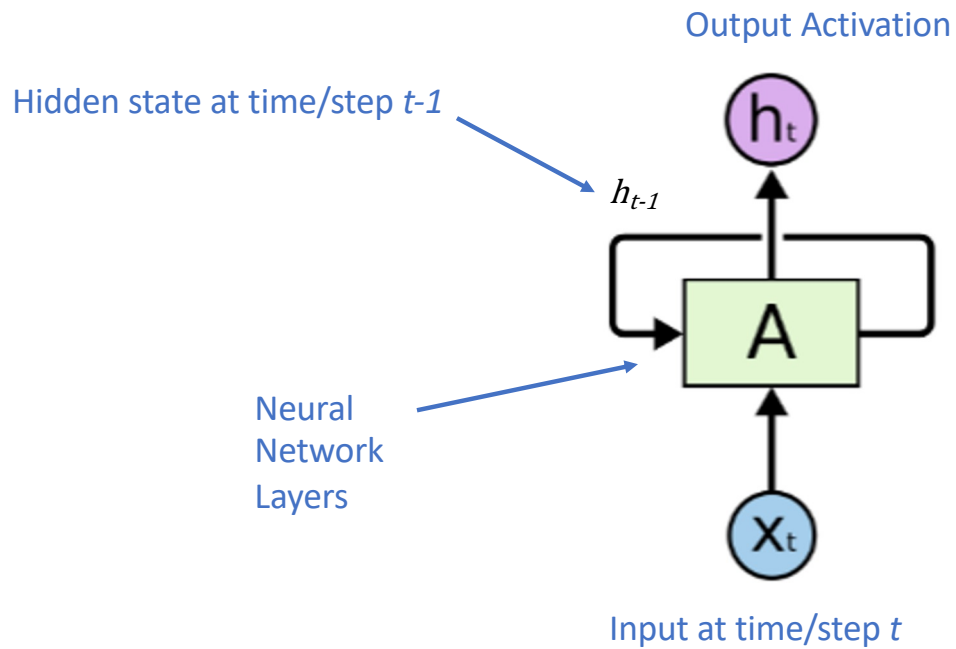
Motivation

- We want to process a sequence of data like text, digitized speech, video frames, etc.
- Want past samples to influence output from current sample

References

1. Understanding LSTMs, Colah's blog, 2015,
<https://colah.github.io/posts/2015-08-Understanding-LSTMs/>
2. Speech and Language Processing. Daniel Jurafsky & James H. Martin. Draft of January 5, 2024. – Chapter 9, RNNs and LSTMs,
<https://web.stanford.edu/~jurafsky/slpdraft/9.pdf>
3. The Unreasonable Effectiveness of LSTMs, Andrej Karpathy, 2015,
<https://karpathy.github.io/2015/05/21/rnn-effectiveness/>

Recurrent Neural Network



Recurrent Neural Network – Weight Matrices

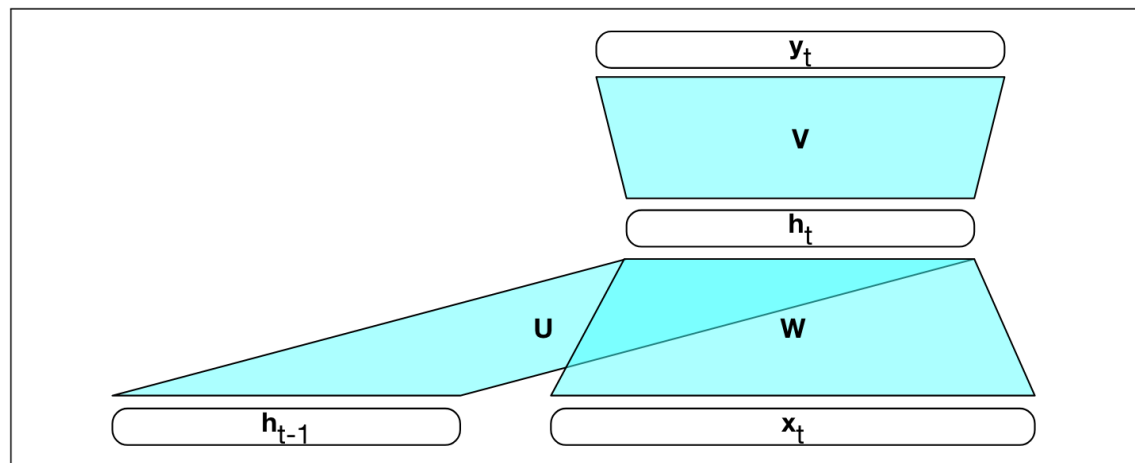
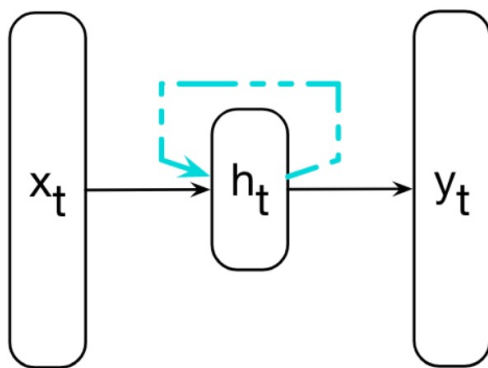
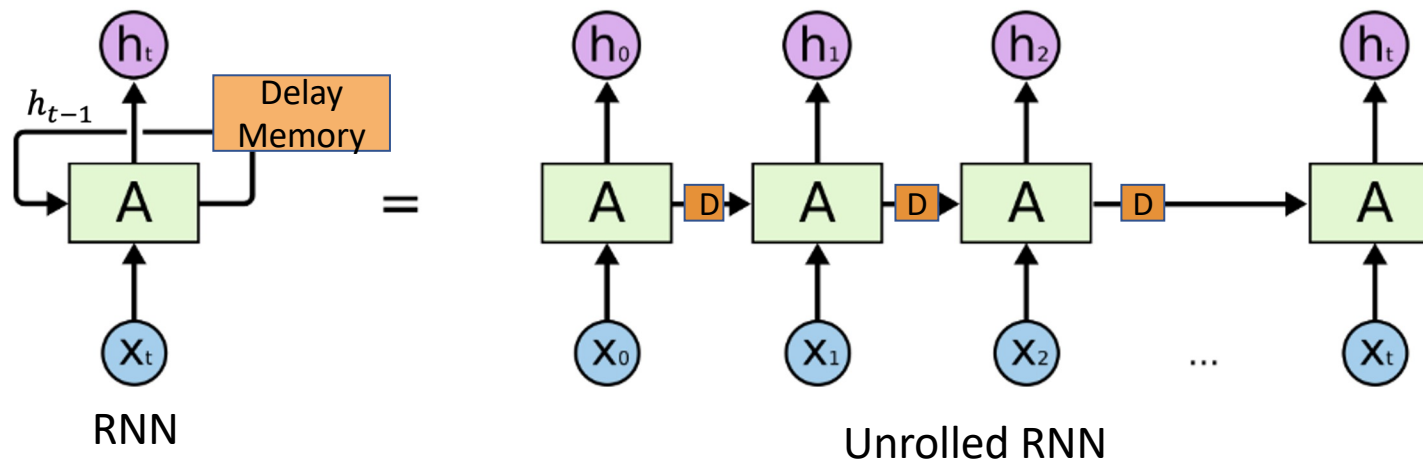


Figure 9.2 Simple recurrent neural network illustrated as a feedforward network.

$$h_t = g(Uh_{t-1} + Wx_t)$$

$$y_t = f(Vh_t)$$

Unrolled view over time



In this case you are emitting an output for every input token

Unrolled network is fed sequentially (not all at once)

Unrolled Network

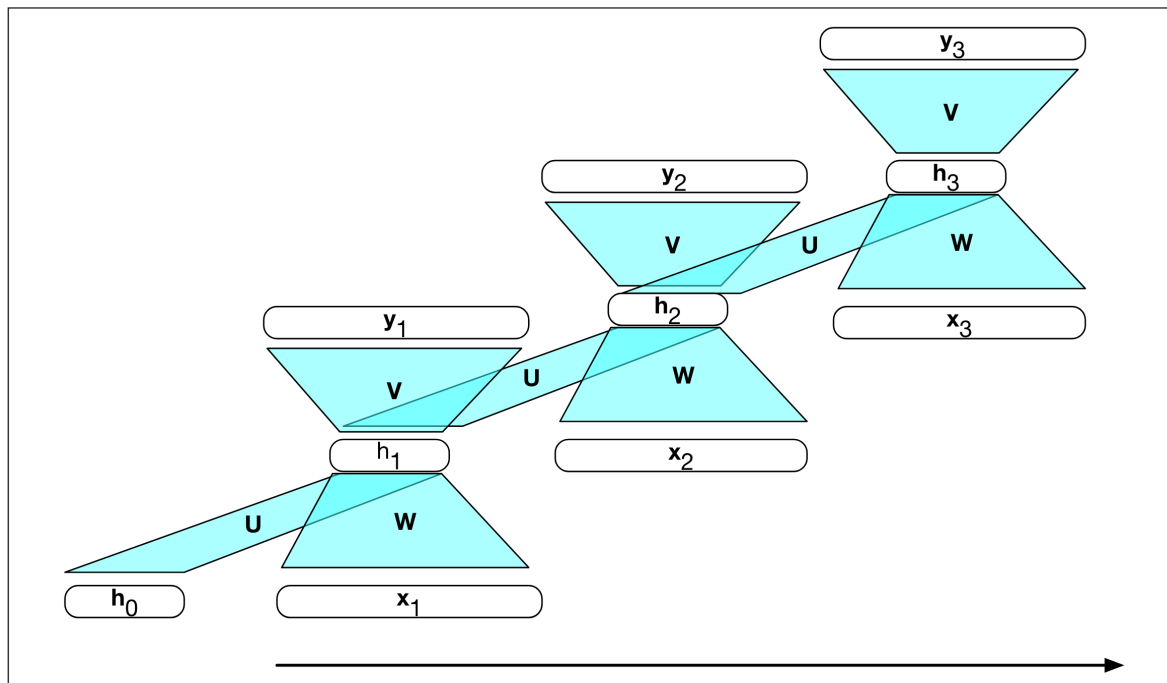
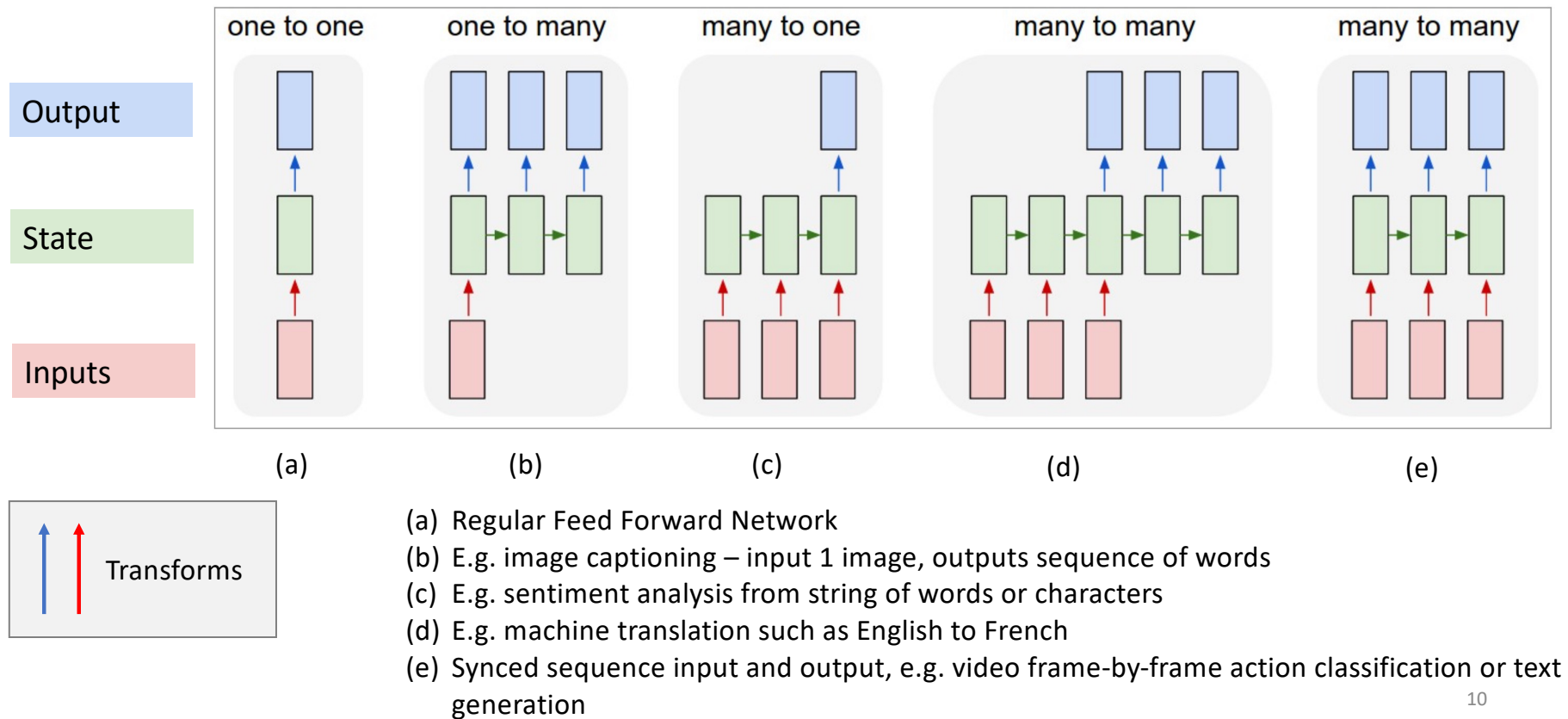


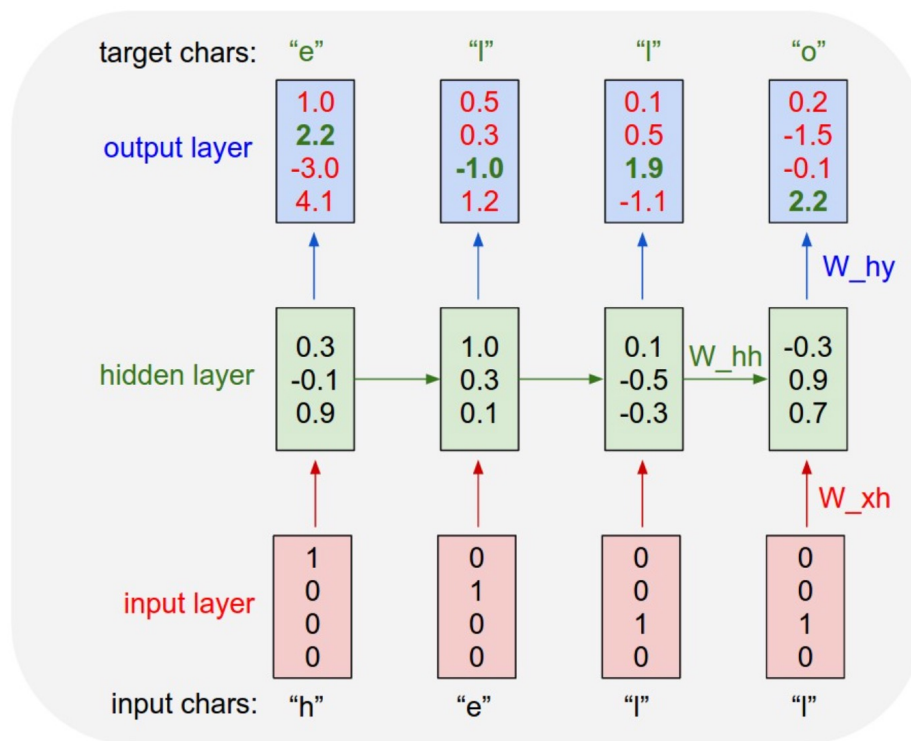
Figure 9.4 A simple recurrent neural network shown unrolled in time. Network layers are recalculated for each time step, while the weights **U**, **V** and **W** are shared across all time steps.

The weights, U , W and V , are the same at each time step. Only the inputs (x_t , h_{t-1}) change.

Different RNN configurations



RNN next letter prediction example



Output is probability or likelihood over the vocabulary

Hidden layer encodes history, here e.g. length 3.

One-hot encoded input of vocabulary length, e.g. ('h', 'e', 'l', 'o')

Training an RNN

```
import torch.nn as nn

class RNN(nn.Module):
    def __init__(self, input_size, hidden_size, output_size):
        super().__init__()

        self.hidden_size = hidden_size

        self.i2h = nn.Linear(input_size + hidden_size, hidden_size)
        self.h2o = nn.Linear(hidden_size, output_size)
        self.softmax = nn.LogSoftmax(dim=1)

    def forward(self, input, hidden):
        combined = torch.cat((input, hidden), 1)
        hidden = self.i2h(combined)
        output = self.h2o(hidden)
        output = self.softmax(output)
        return output, hidden

    def initHidden(self):
        return torch.zeros(1, self.hidden_size)
```

Simple feed forward network.

History and recurrence
managed outside the model

Training an RNN – Same Backprop as FFN

```
# If you set this too high, it might explode. If too low, it might not learn
learning_rate = 0.005
```

```
def train(category_tensor, line_tensor):
    hidden = rnn.initHidden()

    rnn.zero_grad()

    for i in range(line_tensor.size()[0]):
        output, hidden = rnn(line_tensor[i], hidden)

    loss = criterion(output, category_tensor)
    loss.backward()

    # Add parameters' gradients to their values, multiplied by learning rate
    for p in rnn.parameters():
        p.data.add_(p.grad.data, alpha=-learning_rate) # in-place addition

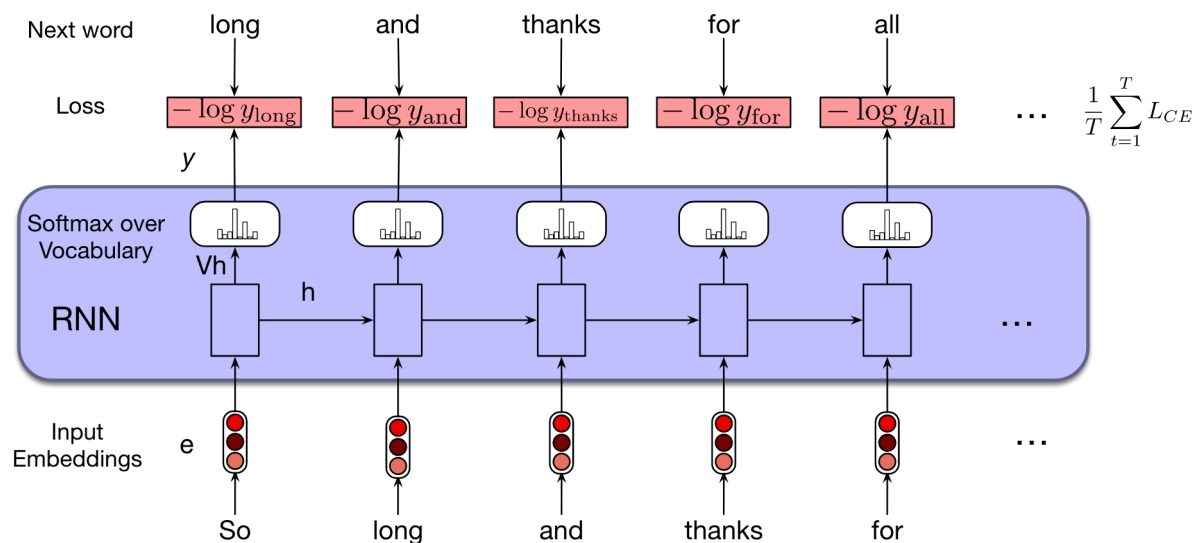
    return output, loss.item()
```

Managing recurrence.

Single output for classification in this case.

“Back propagation Through Time”, e.g. BPTT

Loss Calculation for Sequence



$$L_{CE} = - \sum_{w \in V} \mathbf{y}_t[w] \log \hat{\mathbf{y}}_t[w]$$

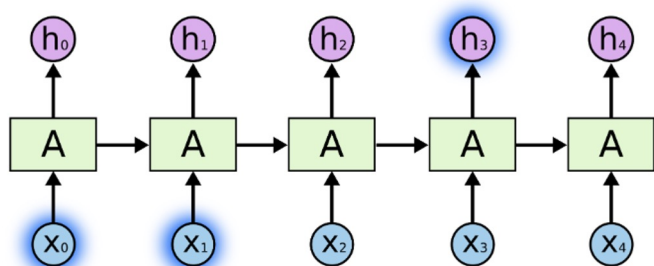
$$L_{CE}(\hat{\mathbf{y}}_t, \mathbf{y}_t) = -\log \hat{\mathbf{y}}_t[w_{t+1}]$$

The probability that the model assigns to the next word in the training sequence.

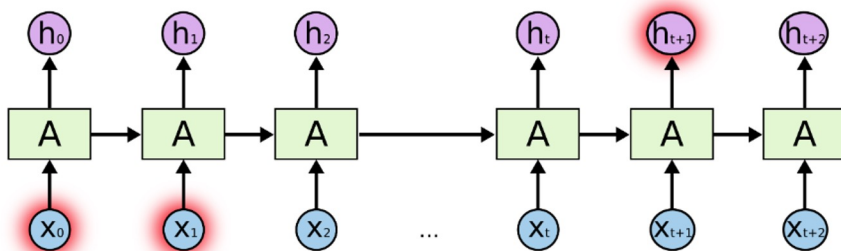
Topics

- Plain (vanilla) Recurrent Neural Network
- Problem of vanish gradients
- Long Short-Term Memory
- Gradient Recurrent Unit
- Example applications

Problem of vanishing gradients



Tokens from earlier in the sequence can influence the current output



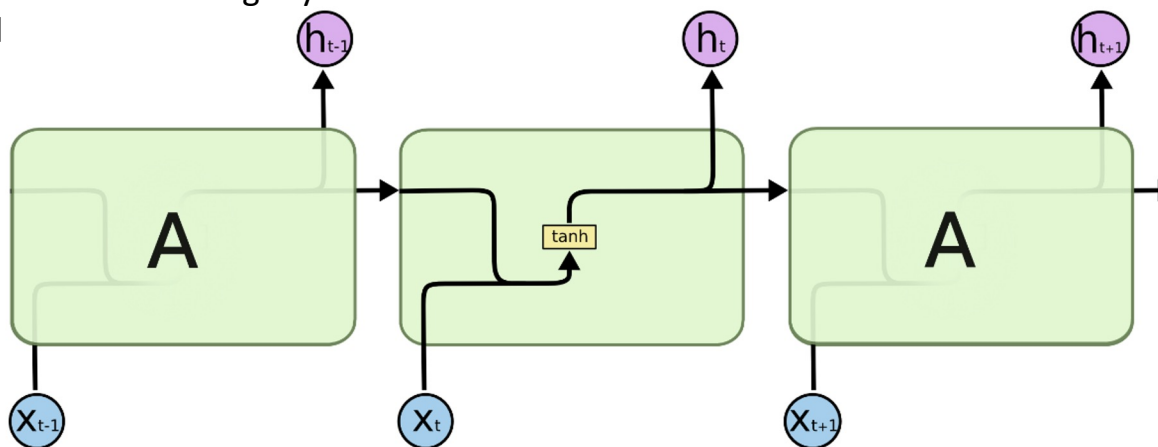
But for plain RNNs, the influence can reduce rapidly the further the sequence difference

Topics

- Plain (vanilla) Recurrent Neural Network
- Problem of vanish gradients
- Long Short-Term Memory
- Gradient Recurrent Unit
- Example applications

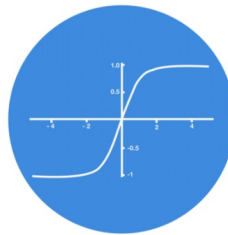
Redrawing RNN

Redraw the RNN in slightly more detail



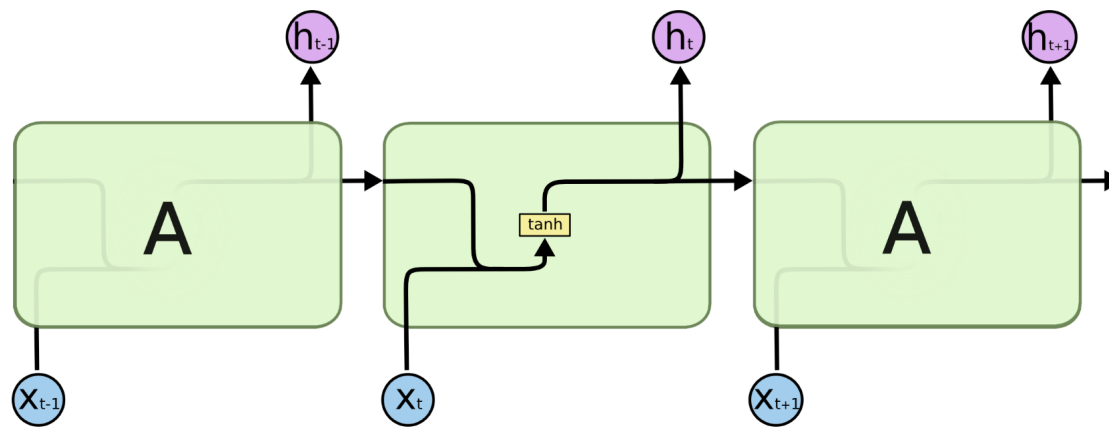
Neural Network Layer:

$$h_t = \tanh(W \cdot [h_{t-1}, x_t] + b)$$

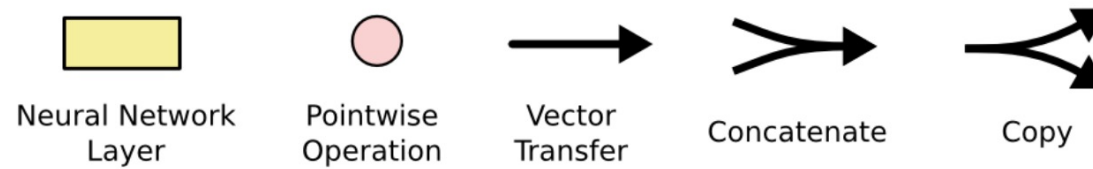


$\tanh()$, $\mathbb{R} \rightarrow [-1,1]$

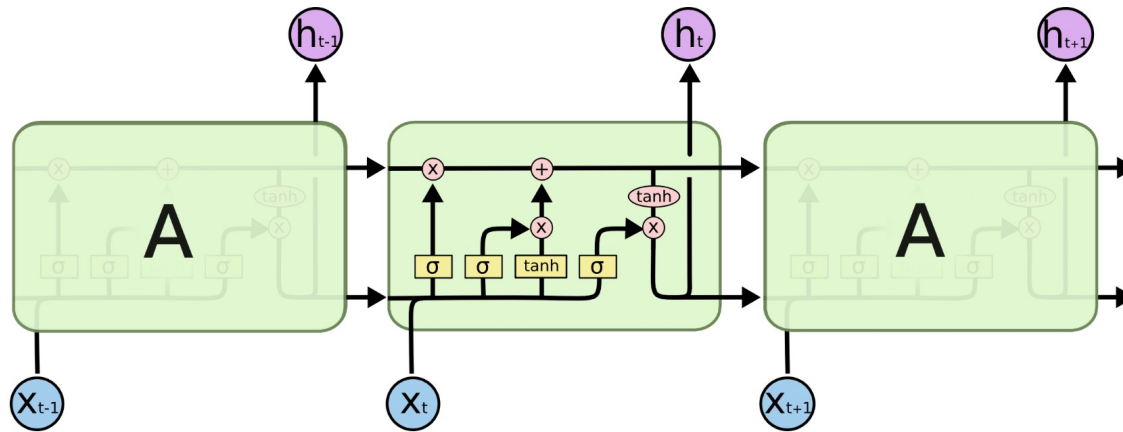
First redraw RNN



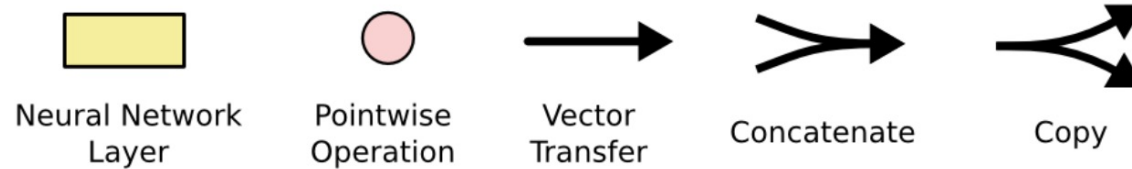
The repeating module in a standard RNN contains a single layer.



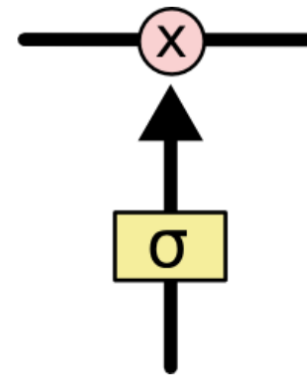
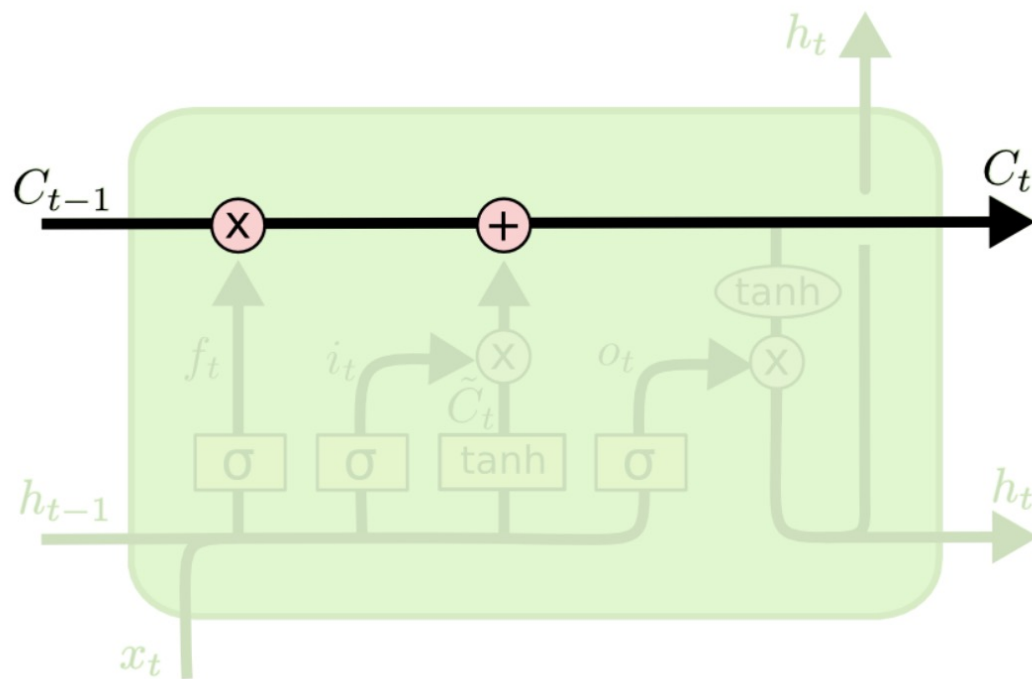
Long Short Term Memory (LSTM)



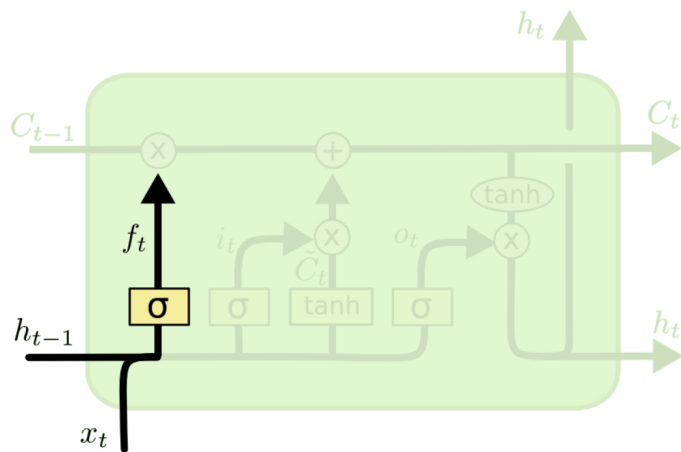
The repeating module in an LSTM contains four interacting layers.



LSTM – Cell State



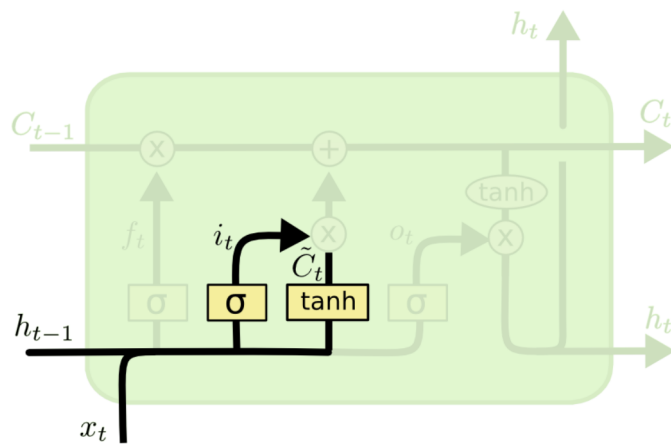
LSTM -- Forgetting Gate



$$f_t = \sigma (W_f \cdot [h_{t-1}, x_t] + b_f)$$

Decides what part of cell state to suppress

LSTM – Cell state update



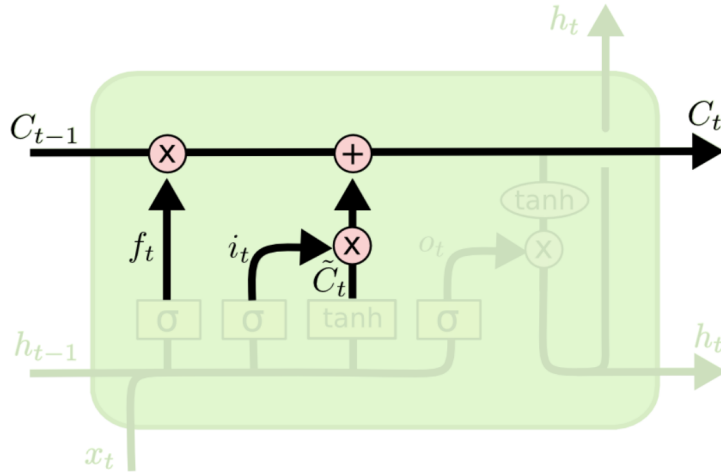
Input Gate Layer

$$i_t = \sigma(W_i \cdot [h_{t-1}, x_t] + b_i)$$

$$\tilde{C}_t = \tanh(W_C \cdot [h_{t-1}, x_t] + b_C)$$

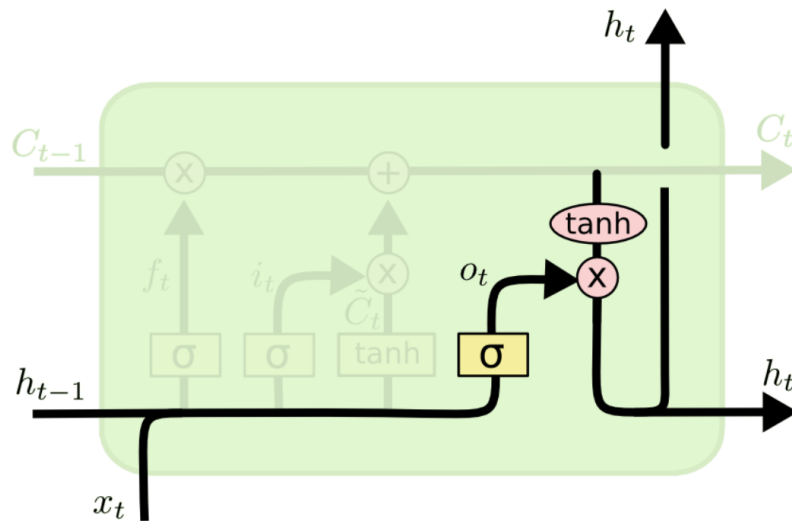
Candidate Cell State

LSTM – Apply changes to cell state



$$C_t = f_t * C_{t-1} + i_t * \tilde{C}_t$$

LSTM – Output and Hidden State Update



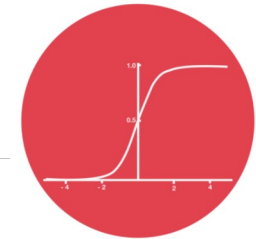
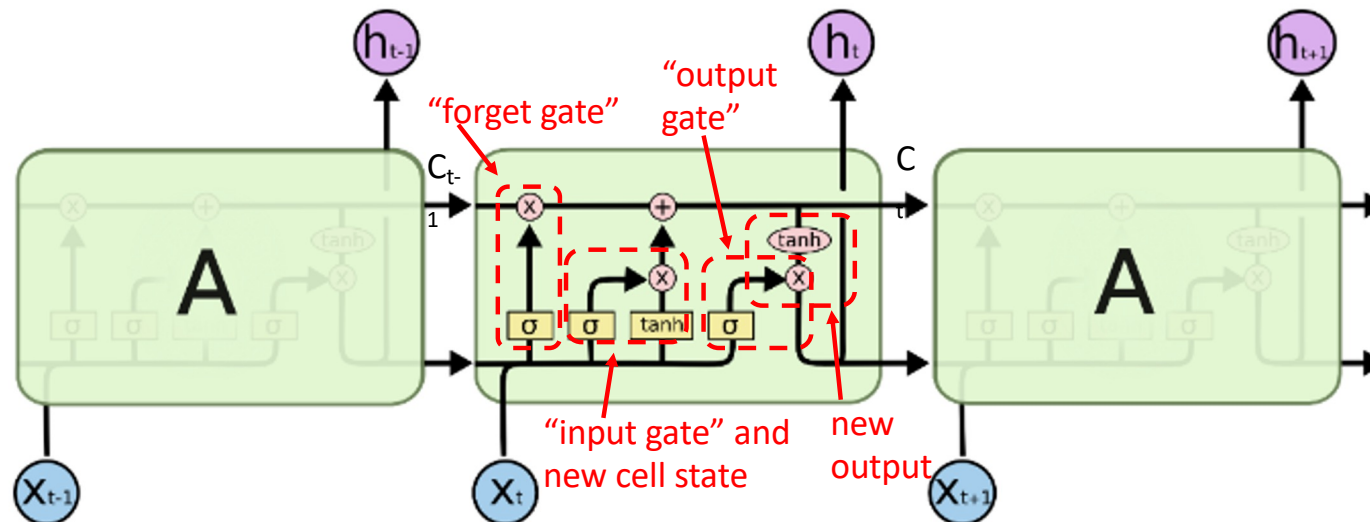
Output Gate

$$o_t = \sigma (W_o [h_{t-1}, x_t] + b_o)$$

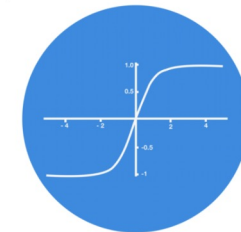
$$h_t = o_t * \tanh (C_t)$$

Next hidden state and output

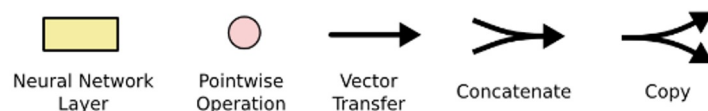
Long Short Term Memory (LSTM)



σ – Sigmoid, $\mathbb{R} \rightarrow [0,1]$



$\tanh()$, $\mathbb{R} \rightarrow [-1,1]$



Neural Network Layer:

$$out_t = activation(W \cdot [h_{t-1}, x_t] + b)$$

Understanding LSTM Networks, C. Olah Blog Post
Illustrated Guide to LSTM's and GRU's, M. Phi Blog Post

Topics

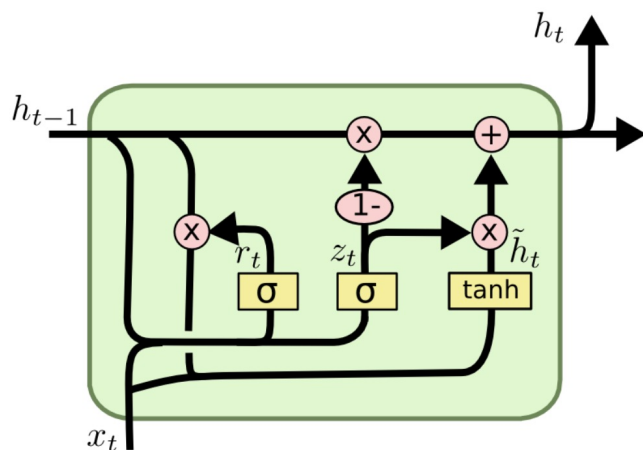
- Plain (vanilla) Recurrent Neural Network
- Problem of vanish gradients
- Long Short-Term Memory
- Gradient Recurrent Unit
- Example applications

Gradient Recurrent Unit

- Combines the forget and input gates into a single “update gate.”
- Merges the cell state and hidden state

The resulting model is simpler than standard LSTM models.

Results are mixed.



$$\begin{aligned} z_t &= \sigma(W_z \cdot [h_{t-1}, x_t]) \\ r_t &= \sigma(W_r \cdot [h_{t-1}, x_t]) \\ \tilde{h}_t &= \tanh(W \cdot [r_t * h_{t-1}, x_t]) \\ h_t &= (1 - z_t) * h_{t-1} + z_t * \tilde{h}_t \end{aligned}$$

K. Cho *et al.*, “Learning Phrase Representations using RNN Encoder-Decoder for Statistical Machine Translation.” arXiv, Sep. 02, 2014. doi: [10.48550/arXiv.1406.1078](https://arxiv.org/abs/1406.1078).

Topics

- Plain (vanilla) Recurrent Neural Network
- Problem of vanish gradients
- Long Short-Term Memory
- Gradient Recurrent Unit
- Example applications

Example walk-throug

- https://pytorch.org/tutorials/intermediate/char_rnn_classification_tutorial.html

NLP From Scratch: Classifying Names with a Character-Level RNN

Created On: Mar 24, 2017 | Last Updated: Mar 14, 2025 | Last Verified: Nov 05, 2024

Author: Sean Robertson

This tutorials is part of a three-part series:

- NLP From Scratch: Classifying Names with a Character-Level RNN
- NLP From Scratch: Generating Names with a Character-Level RNN
- NLP From Scratch: Translation with a Sequence to Sequence Network and Attention



The Unreasonable Effectiveness of Recurrent Neural Networks

May 21, 2015

Trained on complete works of Shakespeare

3-layer RNN with 512 hidden nodes on each layer.

Trained for a few hours on a GPU

PANDARUS:

Alas, I think he shall be come approached and the day
When little strain would be attain'd into being never fed,
And who is but a chain and subjects of his death,
I should not sleep.

Second Senator:

They are away this miseries, produced upon my soul,
Breaking and strongly should be buried, when I perish
The earth and thoughts of many states.

DUKE VINCENTIO:

Well, your wit is in the care of side and that.

Second Lord:

They would be ruled after this chamber, and
my fair nudes begun out of the fact, to be conveyed,
Whose noble souls I'll have the heart of the wars.

Clown:

Come, sir, I will make did behold your worship.

VIOLA:

I'll drink it.

The Unreasonable Effectiveness of Recurrent Neural Networks

May 21, 2015

Trained and Generated Wikipedia Content

Naturalism and decision for the majority of Arab countries' capitalide was grounded by the Irish language by [[John Clair]], [[An Imperial Japanese Revolt]], associated with Guangzham's sovereignty. His generals were the powerful ruler of the Portugal in the [[Protestant Immineners]], which could be said to be directly in Cantonese Communication, which followed a ceremony and set inspired prison, training. The emperor travelled back to [[Antioch, Perth, October 25|21]] to note, the Kingdom of Costa Rica, unsuccessful fashioned the [[Thrales]], [[Cynth's Dajoard]], known in western [[Scotland]], near Italy to the conquest of India with the conflict. Copyright was the succession of independence in the slop of Syrian influence that was a famous German movement based on a more popular servicious, non-doctrinal and sexual power post. Many governments recognize the military housing of the [[Civil Liberalization and Infantry Resolution 265 National Party in Hungary]], that is sympathetic to be to the [[Punjab Resolution]] (PJS) [http://www.humah.yahoo.com/guardian.cfm/7754800786d17551963s89.htm Official economics Adjoi was swear to advance to the resources for those Sociali was starting to signing a major tripad of aid exile.]]

```
{ { cite journal | id=Cerling Nonforest Department|format=NewLymeslated|none } }
'www.e-complete''.

'''See also''' : [[List of ethical consent processing]]

== See also ==
*[[Iender dome of the ED]]
*[[Anti-autism]]

=== [[Religion|Religion]] ===
*[[French Writings]]
*[[Maria]]
*[[Revelation]]
*[[Mount Agamul]]

== External links==
* [http://www.biblegatewav.nih.gov/entrepre/ Website of the World Festival. The labour
stitution of the Netherlands and Hispanic Competition
```

```
<page>
<title>Antichrist</title>
<id>865</id>
<revision>
<id>15900676</id>
<timestamp>2002-08-03T18:14:12Z</timestamp>
<contributor>
<username>Paris</username>
<id>23</id>
</contributor>
<minor />
<comment>Automated conversion</comment>
<text xml:space="preserve">#REDIRECT [[Christianity]]</text>
</revision>
</page>
```

Valid XML

Structured Markdown

The Unreasonable Effectiveness of Recurrent Neural Networks

May 21, 2015

...

Inductive Reasoning, Memories and Attention.

...

The first convincing example of moving towards these directions was developed in DeepMind's [Neural Turing Machines](#) paper. This paper sketched a path towards models that can perform read/write operations between large, external memory arrays and a smaller set of memory registers (think of these as our working memory) where the computation happens. Crucially, the NTM paper also featured very interesting memory addressing mechanisms that were implemented with a (soft, and fully-differentiable) attention model. The concept of **soft attention** has turned out to be a powerful modeling feature and was also featured in [Neural Machine Translation by Jointly Learning to Align and Translate](#) for Machine Translation and [Memory Networks](#) for (toy) Question Answering. In fact, I'd go as far as to say that

*The concept of **attention** is the most interesting recent architectural innovation in neural networks.*

A Brief History of Transformers




2000

Yoshua Bengio*




2014

Ilya Sutskever*



2014

Dzmitry Bahdanau*



2017

A Team at Google



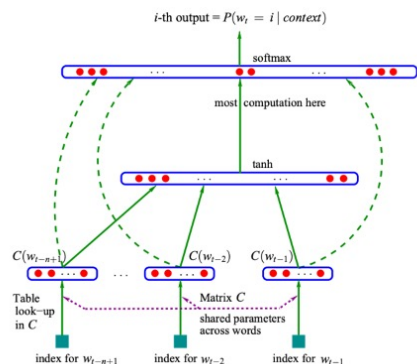
Use LSTMs

Add Attention

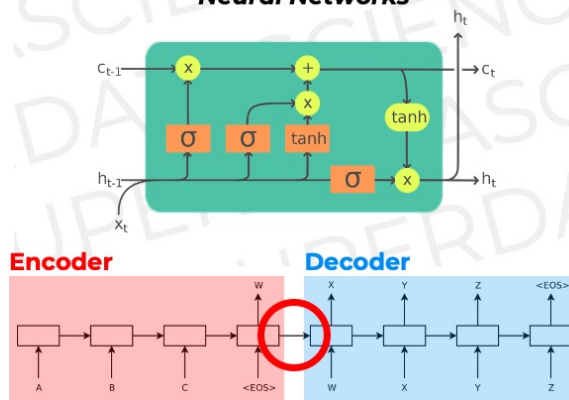
Remove LSTMs

Attention is all you need

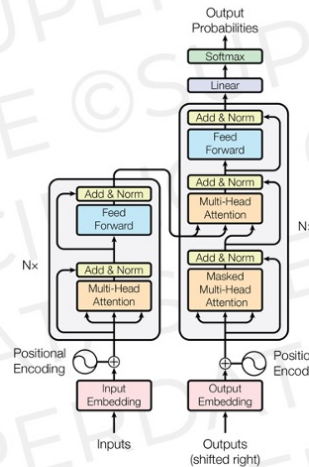
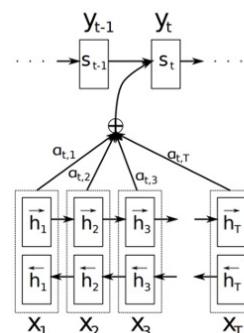
A Neural Probabilistic Language Model



Seq-to-Seq Learning with Neural Networks



Neural Machine Translation by Jointly Learning to Align and Translate




*And others; Chronological analysis inspired by Andrej Karpathy's lecture, [youtube.com/watch?v=XfpMkf4rD6E](https://www.youtube.com/watch?v=XfpMkf4rD6E)



Next Up

- Transformers!
- LLMs, embeddings, multi-modal, foundation models

Feedback?



[Link](#)